

0.0.0.0.0

CLARKS

321

3

SOCCER

FALL 2017 SOCCER TABLE OF CONTENTS

MEN'S / YOUTH MEN'S / YOUTH GOALIE WOMEN'S / GIRL'S

- 5 WOMEN'S / GIRL'S GOALIE 10 Soccer Basics
- 14 SOCKS

20 BAGS 31 25 Dynaspeed Performance 33 30 Decoration 44

TEAMON Visit TEAM.RUSSELLATHLETIC.COM

TO DESIGN YOUR OWN UNIFORM AND VIEW ENTIRE RUSSELL LINE OF APPAREL AND EQUIPMENT.



R

0

45



D The Future Bold New Looks and Functional Benefits

TEAM ON

SOCCER 2017

R CLARKSVILLA 14 RADDVEU 25

RESPECT DEFEND OWN THE PAST THE PRESENT THE FUTURE



IN SWINGER

Jersey: 2S3S2SU / 2S1S2SU / 2S1S2BU

STEPS Step 1 - Body / Sleeves (Columbia Blue) Step 2 - Neck / Sleeve Trim (Maroon) Step 3 - Neck Insert / Sleeve Insert (White)

Short: 6S1S2SU / 6S1S2BU

STEPS Step 1 - Body (Columbia Blue) Step 2 - Upper Side Insert (Maroon) Step 3 - Lower Side Insert (White)

See page 13 for price and details.



PITCH

Jersey: 2S3S2SU / 2S1S2SU / 2S1S2BU

STEPS (For Adult Model) Step 1 - Body (Royal) Step 2 - Neck (Royal) Step 3 - Shoulder Inserts (Gold) Step 4 - Sleeve (Gold) Step 5 - Lower Sleeve Insert (Royal) Step 6 - Sleeve / Neck Piping (White)

Short: 6S1S2SU / 6S1S2BU

STEPS Step 1 - Body (Gold) Step 2 - Lower Insert (Royal) Step 3 - Piping (White)

See page 13 for price and details.



ENDLINE

Jersey: 2S1S2SU / 2S1S2BU

STEPS Step 1 - Body / Sleeves (Navy) Step 2 - Neck (Navy) Step 3 - End Line Design (White)

Short: 6S1S2SU / 6S1S2BU

STEPS Step 1 - Body (Navy) Step 2 - End Line Design (White)

Note: Concept Not Available on Style 2S3S2SU

See page 13 for price and details.

Jersey & Short Imported

`NEW`

45



BASE

Jersey: 2S1S2SU / 2S1S2BU

STEPS

Step 1 - Body - Pattern (Digital Camo) Pattern Color 1 - (Black) Pattern Color 2 - (Purple) Pattern Color 3 - (White) Step 2 - Sleeves & Neck - Pattern (Solid) Pattern Color 1 - (Purple) Pattern Color 2 - (N/A) Pattern Color 3 - (N/A)

Short: 6S1S2SU / 6S1S2BU

STEPS Step 1 - Body - Pattern (Solid) Pattern Color 1 - (Purple) Pattern Color 2 - (N/A) Pattern Color 3 - (N/A)

Note: Concept Not Available in the 2S3S2SU

See page 13 for price and details.

FREEDOM

Jersey: 2S1S2SU / 2S1S2BU

STEPS

Step 1 - Front Upper Body / Sleeves (Black) Step 2 - Front Center Body / Sleeve Stripe (White) Step 3 - Lower Body & Sleeve / Back Body (Purple) Step 4 - Neck (Black)

Short: 6S1S2SU / 6S1S2BU

STEPS Step 1 - Body (White) Step 2 - Top Side Stripe (Black) Step 3 - Bottom Side Stripe (Purple)

Note: Concept Not Available in the 2S3S2SU

See page 13 for price and details.



STRIKER

Jersey: 2S1S2SU / 2S1S2BU

STEPS

MEN'S / YOUTH

Step 1 - Body & Sleeves / Tonal Stripes (Black) Step 2 - Upper Design / Upper Back Piping (Columbia Blue) Step 3 - Lower Design & Lower Back Piping (White) Step 4 - Neck (Black)

Short: 651S2SU / 6S1S2BU

STEPS Step 1 - Body (Black) Step 2 - Front Side Piping (White) Step 3 - Back Side Piping (Columbia Blue)

Note: Concept Not Available For Style 2S3S2SU

See page 13 for price and details.



CORNER KICK

Jersey: 2S1S2SU / 2S1S2BU

STEPS Step 1 - Body / Sleeves (Black) Step 2 - Neck (Black) Step 3 - Piping (Royal)

Short: 6S1S2SU / 6S1S2BU

STEPS Step 1 - Body (Gridiron Silver) Step 2 - Piping (Royal)

Note: Concept Not Available For Style 2S3S2SU

See page 13 for price and details.





TOUCH LINE

Jersey: 2S1S2SU / 2S1S2BU

STEPS Step 1 - Body (White) Step 2 - Neck (White) Step 3 - Sleeves (White) Step 4 - Stripes (Columbia Blue)

Short: 6S1S2SU / 6S1S2BU

STEPS Step 1 - Body (White) Step 2 - Short Insert (Columbia Blue)

Note: Concept Not Offered in Style 2S3S2SU

See page 13 for price and details.

SWEEPER

Jersey: 2S1S2SU / 2S1S2BU

STEPS

- Step 1 Body / Sleeve Bottom (Navy)
- Step 2 Neck (Navy)
- Step 3 Side Panel / Upper Sleeve Insert Pattern (Razzle) Pattern Color 1 - (Navy) Pattern Color 2 - (Electric Green) Pattern Color 3 - (N/A) Step 4 - Piping (White)

Short: 6S1S2SU / 6S1S2BU

STEPS

- Step 1 Body (Navy) Step 2 - Side Panel Inset - Pattern (Razzle) Pattern Color 1 - (Navy) Pattern Color 2 - (Electric Green) Pattern Color 3 - (N/A) Step 3 - Piping (White)
- Note: Concept Not Offered in Style 2S3S2SU
- See page 13 for price and details.



ADVANTAGE

Long Sleeve Jersey: 2S4S2SU / 2S2S2SU / 2S2S2BU

STEPS Step 1 -

MEN'S / YOUTH GOALIE

Step 1 - Body (Laser Yellow) Step 2 - Neck (Black) Step 3 - Sleeves (Black) Step 4 - Sleeve Stripe (Laser Yellow)

Shown with Advantage Short (See page 5 for Steps) See page 13 for price and details.





Long Sleeve Jersey: 2S2S2SU / 2S2S2BU

STEPS Step 1 - Body - Pattern (Rock) Pattern Color 1 - (Light Orange Tonal) Pattern Color 2 - (Light Orange) Pattern Color 3 - (N/A) Step 2 - Sleeves & Neck - Pattern (Solid) Pattern Color 1 - (Black) Pattern Color 2 - (N/A) Pattern Color 3 - (N/A)

Shown with Base Short (See page 7 for Steps) See page 13 for price and details.



KEEPER

Long Sleeve Jersey: 2S2S2SU / 2S2S2BU

STEPS

- Step 1 Body / Neck (Laser Yellow)
- Step 2 Sleeves (Laser Yellow)
- Step 3 Body & Sleeve Inserts Pattern (Camo-Kaze) Pattern Color 1 - (Soul Blue) Pattern Color 1 - (Soul Blue Tonal) Pattern Color 1 - (Laser Yellow)

Note: Concept Not Available on Style 2S4S2SU

Shown with Touch Line Short (See page 9 for Steps) See page 13 for price and details.



VERTEX

Long Sleeve Jersey: 2S2S2SU / 2S2S2BU

STEPS Step 1 - Body / Tonal Design (Royal) Step 2 - Sleeves (Gridiron Silver) Step 3 - Neck (Gridiron Silver)

Note: Concept Not Available on Style 2S4S2SU

Shown with Base Short (See page 7 for Steps) See page 13 for price and details.





VERTICAL

Long Sleeve Jersey: 2S2S2SU / 2S2S2BU

STEPS Step 1 - Body / Sleeves (Laser Yellow) Step 2 - Vertical Stripe (Navy) Step 3 - Neck (Navy)

Note: Concept Not Available on Style 2S4S2SU

Shown with Touch Line short (See page 9 for Steps)

See page 13 for price and detials.



END LINE

Long Sleeve Jersey: 2S2S2SU / 2S2S2BU

STEPS Step 1 - Body / Sleeves (Electric Green) Step 2 - Neck (Black) Step 3 - End Line Design (Black)

Note: Concept Not Available on Style 2S4S2SU

Shown with Endline short (See page 6 for Steps)

See page 13 for price and detials.



DROP KICK

Long Sleeve Jersey: 2S2S2SU / 2S2S2BU

STEPS Step 1 - Body / Neck / Checker Gradient (Gold) Step 2 - Right Sleeve (Maroon) Step 3 - Left Sleeve (White)

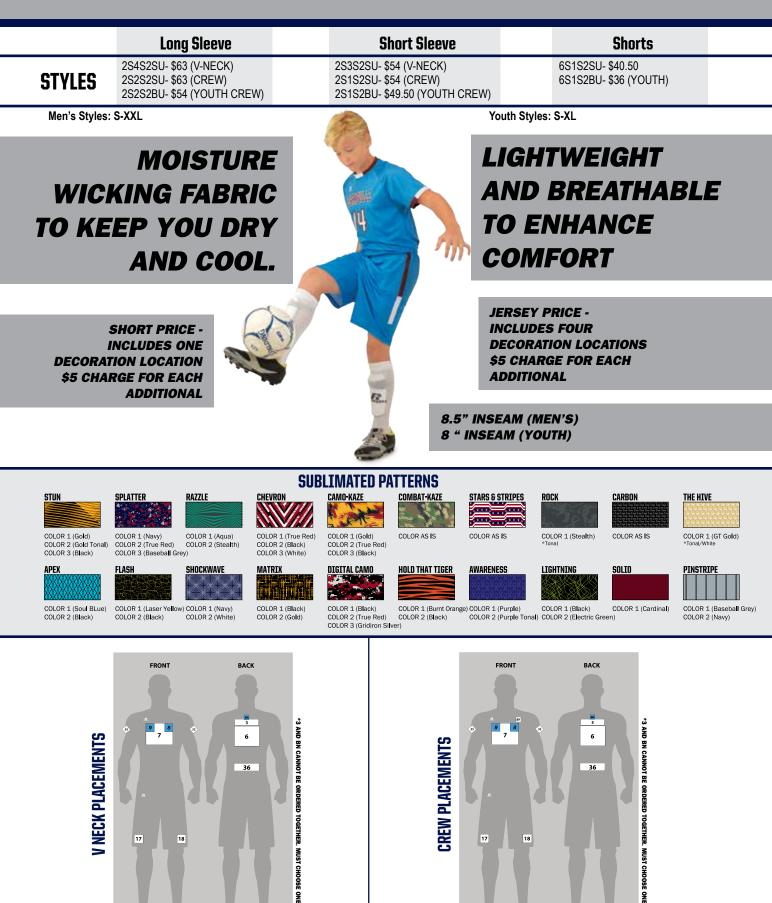
Note: Concept Not Available on Style 2S4S2SU

Shown with Base short (See page 7 for Steps)

See page 13 for price and detials.



MEN'S AND YOUTH SOCCER STYLE DETAILS



WOMEN'S SOCCER 2017



RESPEC The past

THE PRESENT

D WN THE FUTURE

WOMEN'S / GIRL'S





IN SWINGER

Jersey: 8S1S2XU / 8S1S2GU

STEPS Step 1 - Body / Sleeves (Maroon) Step 2 - Neck / Sleeve Trim (Columbia Blue) Step 3 - Neck Insert / Sleeve Insert (White)

Short: 9S1S2XU / 9S1S2GU

STEPS Step 1 - Body (Maroon) Step 2 - Upper Side Insert (Columbia Blue) Step 3 - Lower Side Insert (White)

See page 23 for price & details.





PITCH

Jersey: 8S1S2XU / 8S1S2GU

STEPS

- Step 1 Body (Kelly)
- Step 2 Neck (Kelly)
- Step 3 Shoulder Inserts (Stealth)
- Step 4 Sleeves (Stealth)
- Step 5 Lower Sleeve Insert (Kelly)
- Step 6 Sleeve / Neck Piping (White)

Short: 9S1S2XU / 9S1S2GU

- STEPS Step 1 - Body (Stealth) Step 2 - Lower Insert (Kelly)
- Step 3 Piping (White)

See page 23 for price & details.

END LINE

Jersey: 8S1S2XU / 8S1S2GU

STEPS Step 1 - Body / Sleeves (Gridiron Silver) Step 2 - Neck (True Red) Step 3 - End Line Design (True Red)

Short: 9S1S2XU / 9S1S2GU

STEPS Step 1 - Body (Gridiron Silver) Step 2 - End Line Design (True Red)

See page 23 for price & details.

Jersey: 8S1S2XU / 8S1S2GU

STEPS Step 1 - Body - Pattern (Chevron) Pattern Color 1 - (Royal) Pattern Color 2 - (Royal Tonal) Pattern Color 3 - (Navy) Step 2 - Sleeves / Neck - Pattern (Solid) Pattern Color 1 - (Navy) Pattern Color 2 - (N/A) Pattern Color 3 - (N/A)

Short: 9S1S2XU / 9S1S2GU

STEPS Step 1 - Body - Pattern (Solid) Pattern Color 1 - (Navy) Pattern Color 2 - (N/A) Pattern Color 3 - (N/A)

See page 23 for price & details.





FREEDOM

Jersey: 8S1S2XU / 8S1S2GU

STEPS

- Step 1 Front Upper Body / Sleeves (Black)
- Step 2 Front Center Body / Sleeve Stripe (White)
- Step 3 Lower Body & Sleeve / Back Body (Aqua)
- Step 4 Neck (Black)

Short: 9S1S2XU / 9S1S2GU

STEPS Step 1 - Body (Black) Step 2 - Top Side Stripe (White)

Step 3 - Bottom Side Stripe (Aqua)

See page 23 for price & details.

WOMEN'S / GIRL'S



STRIKER

Jersey: 8S1S2XU / 8S1S2GU

STEPS

Step 1 - Body & Sleeves / Tonal Stripes (Columbia Blue) Step 2 - Upper Design / Upper Back Piping (Black) Step 3 - Lower Design & Lower Back Piping (White) Step 4 - Neck (Columbia Blue)

Short: 9S1S2XU / 9S1S2GU

STEPS Step 1 - Body (Columbia Blue) Step 2 - Front Side Piping (Black) Step 3 - Back Side Piping (White)

See page 23 for price & details.

CORNER KICK

Jersey: 8S1S2XU / 8S1S2GU

STEPS Step 1 - Body & Sleeves (True Red) Step 2 - Neck (Gridiron Silver) Step 3 - Piping (Gridiron Silver)

Short: 9S1S2XU / 9S1S2GU

STEPS Step 1 - Body (True Red) Step 2 - Piping (Gridiron Silver)

See page 23 for price & details.



TOUCH LINE

Jersey: 8S1S2XU / 8S1S2GU

STEPS Step 1 - Body (White) Step 2 - Neck (White) Step 3 - Sleeves (White) Step 4 - Stripes (Columbia Blue)

Short: 9S1S2XU / 9S1S2GU

STEPS Step 1 - Body (White) Step 2 - Short Insert (Columbia Blue)

See page 23 for price & details.





SWEEPER

Jersey: 8S1S2XU / 8S1S2GU

STEPS

- Step 1 Body / Sleeve Bottom (Black)
- Step 2 Neck (Black)
- Step 3 Side Panel / Upper Sleeve Insert Pattern (Solid) Pattern Color 1 - (White)
 - Pattern Color 2 (N/A)
 - Pattern Color 3 (N/A)
- Step 4 Piping (Gold)

Short: 9S1S2XU / 9S1S2GU

STEPS

- Step 1 Body (Black) Step 2 Side Panel Insert Pattern (Solid) Pattern Color 1 - (White)
 - Pattern Color 2 (N/A)
 - Pattern Color 3 (N/A)
- Step 3 Piping (Gold)

See page 23 for price & details.

ADVANTAGE

Long Sleeve Jersey: 8S2S2XU / 8S2S2GU

STEPS

WOMEN'S / GIRL'S GOALIE

Step 1 - Body (Watermelon Pink) Step 2 - Neck (Black) Step 3 - Sleeves (Watermelon Pink) Step 4 - Sleeve Stripe (Black)

Short: 9S1S2XU / 9S1S2GU

STEPS Step 1 - Body (Black) Step 2 - Stripe (Watermelon Pink)

See page 23 for price & details.

ų



IN SWINGER



Long Sleeve Jersey: 8S2S2XU / 8S2S2GU STEPS Step 1 - Body / Sleeves (Soul Blue) Step 2 - Neck / Sleeve Trim (Maroon) Step 3 - Neck Insert / Sleeve Insert (White) Short: 9S1S2XU / 9S1S2GU STEPS Step 1 - Body (Maroon) Step 2 - Upper Side Insert (Soul Blue) Step 3 - Lower Side Insert (White) See page 23 for price & details.



Long Sleeve Jersey: 8S2S2XU / 8S2S2GU

STEPS

- Step 1 Body (Electric Green)
- Step 2 Neck (Electric Green)
- Step 3 Shoulder Inserts (Stealth)
- Step 4 Sleeves (Stealth)
- Step 5 Lower Sleeve Insert (Electric Green)
- Step 6 Sleeve / Neck Piping (White)

Short: 9S1S2XU / 9S1S2GU

STEPS Step 1 - Body (Stealth) Step 2 - Lower Insert (Electric Green) Step 3 - Piping (White)

See page 23 for price & details.



NEW

VERTEX

Long Sleeve Jersey: 8S2S2XU / 8S2S2GU

STEPS Step 1 - Body / Tonal Design (Laser Yellow) Step 2 - Sleeves (Black) Step 3 - Neck (Black)

Shown with Base short. (See page 17 for Steps)

See page 23 for price & details.



KEEPER

Long Sleeve Jersey: 8S2S2XU / 8S2S2GU

STEPS

- Step 1 Body / Neck (Laser Yellow)
- Step 2 Sleeves (Soul Blue)
- Step 3 Body & Sleeve Inserts Pattern (Splatter) Pattern Color 1 - (Black) Pattern Color 2 - (Laser Yellow) Pattern Color 3 - (Soul Blue)

Shown with Touch Line short. (See page 19 for Steps)

See page 23 for price & details.



DROP KICK

Long Sleeve Jersey: 8S2S2XU / 8S2S2GU

STEPS Step 1 - Body / Neck / Checker Gradient (Royal) Step 2 - Right Sleeve (Gold) Step 3 - Left Sleeve (White)

Shown with Touch Line short. (See page 19 for Steps)

See page 23 for price & details.



BASE

Long Sleeve Jersey: 8S2S2XU / 8S2S2GU

STEPS

Step 1 - Body - Pattern (Digital Camo)	
Pattern Color 1 - (Columbia Blue)	
Pattern Color 2 - (Laser Yellow)	
Pattern Color 3 - (Black)	
Step 2 - Sleeves / Neck - Pattern (Digital Camo)
Pattern Color 1 - (Columbia Blue)	
Pattern Color 2 - (Laser Yellow)	
Pattern Color 3 - (Black)	

Shown with Touch Line short. (See page 19 for Steps)

See page 23 for price & details.



VERTICAL

Jersey: 8S2S2XU / 8S2S2GU

STEPS Step 1 - Body / Sleeves (Gridiron Silver) Step 2 - Vertical Stripe (True Red) Step 3 - Neck (True Red)

Shown with Touch Line short. (See page 19 for Steps)

See page 23 for price & details.



END LINE

Long Sleeve Jersey: 8S2S2XU / 8S2S2GU

STEPS Step 1 - Body / Sleeves (Laser Yellow) Step 2 - Neck (True Red) Step 3 - End Line Design (True Red)

Short: 9S1S2XU / 9S1S2GU

STEPS Step 1 - Body (Laser Yellow) Step 2 - End Line Design (True Red)

See page 23 for price & details.

WOMEN'S AND GIRL'S SOCCER STYLE DETAILS

Long 8\$2\$2\$2\$U-\$63

Long Sleeve

Short Sleeve

Shorts

AND BREATHABLE

STYLES

8S2S2GU- \$54 (GIRL'S)

8S1S2XU- \$54 8S1S2GU- \$49.50 (GIRL'S)

9S1S2XU- \$40.50 9S1S2GU- \$36 (GIRL'S)

LIGHTWEIGHT

TO ENHANCE

COMFORT

Girl's Styles: S-XL

Women's Styles: XS-XXL

MOISTURE WICKING FABRIC TO KEEP YOU DRY AND COOL.


SHORT PRICE -INCLUDES ONE DECORATION LOCATION \$5 CHARGE FOR EACH ADDITIONAL



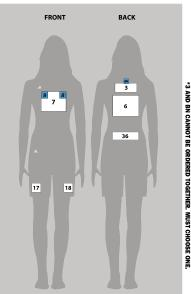
JERSEY PRICE -INCLUDES FOUR DECORATION LOCATIONS \$5 CHARGE FOR EACH

5" INSEAM (WOMEN'S) 5.5" INSEAM (GIRL'S)

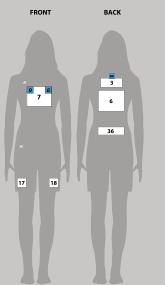
ADDITIONAL



SHORT SLEEVE PLACEMENTS



LONG SLEEVE PLACEMENTS



*3 and BN cannot be ordered together. Must choose one





11-Black	52-Burnt Orange	17-Gold
19-Kelly	29-Royal	75-True Red

SCRIMMAGE VEST

12756MH - 56 Cloth 100% Nylon Stretch Porthole Mesh

Men's Sizes: One size fits all

- > Vest body (56 Cloth).
- > Trimmed neck, armhole and bottom.
- > Imported.

Options: Not Available

Decoration Placements: 6 (Numbers only), 7 (Numbers only)

MEN'S CUS	STOM SOCCER \	NARMUP PANTS						
6S6QLM0	Sizes: S-XXL	\$63.00						
WOMEN'S	CUSTOM SOCC	ER WARMUP PANT	rs					
8S6QLX0	Sizes: S-XXL	\$63.00						
YOUTH CU	STOM SOCCER	WARMUP PANTS						
6S6QLB0	Sizes: S-XL	\$63.00						
Decoration P Custom Warm			Custom Co	lors:				
Custom Pant	Steps:		BLACK	WHITE	BURNT ORANGE	ROYAL		
Step 1: Body	Color		NAVY	COLUMBIA BLUE	CARDINAL	PURPLE		
Step 2: Contra	asting Side Panel Co	blor	STEALTH	KELLY	DARK GREEN	GOLD)	
			TRUE RED	GT GOLD	MAROON	AQUA		l



\$12.00





BI K

NAV

BF.I

TRR

ROY

STRIATED PERFORMANCE TEE

ST6NLM0 \$18.00 100% Polyester 4.3 OZ / 146 GSM

Sizes: S-4XL

- > Dri-Power[®] Moisture Wicking Fabric, keeps you dry & cool.
- Set-in sleeves, provides full range of motion. "R RUSSELL" on left sleeve end. >
- >
- ≻ Set-in self-material collar.
- Imported. >

Decoration Type:	Decoration Placements:
Screen Print	6, 7, 8, 9, 10, 11, 35, BN

WOMEN'S STRIATED TEE

ST7NLX0 100% Polyester 4.3 OZ / 146 GSM

Sizes: S-XXL

> Dri-Power[®] Moisture Wicking Fabric, keeps you dry & cool.

\$18.00

- Set-in sleeves, provides full range of motion. ≻
- "R RUSSELL" on left sleeve end. ≻
- > Imported.

Decoration Type: Embroidery, Screen Print

6, 7, 8, BN

Men's version: ST6NLM0

PLAYER'S TEE

Decoration Placements:

NEW

28MHQM0 \$14.50 20% Cotton/80% Polyester 4.4 OZ / 150 GSM

Adult Sizes: S - XXL Oversize: 3XL - 4XL

Dri-Power[®] Moisture Wicking Fabric, keeps you dry & cool.
 Three-needle coverstitching at armholes and sideseams.

CRD Cardinal

DGR Dark Green

MAR

Maroon

PUR

Purple

BLK

Black

PUR

Purple

CRD

Cardinal

ROY

Roval

M9S

TRR

True Red

Cerulean Blue Dark Green

DGR

SHL

Stealth

NAV

Navy

WHI

White

0XF

Oxford

M9W

Warm Olive

- >
- Heat transfer "R RUSSELL" logo on left sleeve end. ≻ Imported.

Decoration Type: Embroidery, Screen Print

Decoration Placements: 3, 35, 6, 7, 8, 9, BN*

*Placement BN ONLY available in Screen Print

WOMEN'S PLAYER'S TEE

28WHQX0 20% Cotton/80% Polyester 4.4 OZ / 150 GSM

\$14.50

Women's: S - XXL

- > Dri-Power[®] Moisture Wicking Fabric, keeps you dry & cool.
- Contoured seams on front and shoulders with 3 needle > coverstitching.
- Heat transfer "R RUSSELL" on left sleeve end. ≻
- > Imported.

Decoration Placements:

Decoration Type: Embroidery, Screen Print

3, 6, 7, BN' *Placement BN ONLY available in Screen Print





STATES	ESSENTIAL TEE * NE * 64STTM0 - Adult * 6.50 64STTB0 - Youth* \$ 6.50 64STTX0 - Womens \$ 6.50 60% Cotton / 40% Polyester Jersey • 4.5 oz / 153 gsm Adult Sizes: S-XXL Oversize: 3XL-4XL Youth Sizes: S-XL Womens: S-XXL • Dri-Power® Moisture Wicking Fabric, keeps you dry & cool. • Anti-Odor Technology, provides Built in Freshness Protection. • Soft SpunYarn, delivers a soft comfortable feel. • Imported. Emeration Type: Encoration Placements: Kreen Print 6, 7, 8, 9, 10, 35, 3 or BN
BLK* BOR* CRD* LEG* DGR* GLD* GAT KEL* MAR Black Burnt Cardinal Calegiate Dark Green Gold GT Gold Kelly Marcon Orange Bue The Red Valegiate Dark Green Gold GT Gold Kelly Marcon The Red Valegiate Dark Green Gold GT Gold Kelly Marcon Bue The Red Valegiate Dark Green Gold GT Gold Kelly Marcon Bue Bue Bue Bue Bue Bue Bue Bue Bue Bue	NV* PUR* ROY* Nov PUR* ROY* Retor Retor Margin Retor Retor Morgin Retor Retor Morgin Nover Nover Royal True Red Watermelon White Colt Nover Nover Nover
RUSSELL ATHLETIC	CONC SLEEVE ESSENTIAL TEE 64LTTM0 - Adult \$9.00 64LTTX0 - Womens \$9.00 60% Cotton / 40% Polyester Jersey • 4.5 oz / 153 gsm Adult Sizes: S-XXL Oversize: 3XL Womens: XS-XXL • Dri-Power® Moisture Wicking Fabric, keeps you dry & cool. • Dri-Power® Moisture Wicking Fabric, keeps you dry & cool. • Anti-Odor Technology, provides Built in Freshness Protection. • Soft SpunYarn, delivers a soft comfortable feel. • Imported. Decoration Type: Decoration Placements: Screen Print 6, 7, 8, 9, 32, 3 or BN
BLK CD1 CRD DGR NAV OXF Black Heather Cardinal Dark Green Navy Oxford	BLK NAV OXF TRR WHI Black Navy OXF True Red White



MEN'S POCKETED PERFORMANCE SHORT

5CPERM0

92% Polyester/8% Spandex Stretch Jersey

Sizes: S – XXL Oversize: 3XL

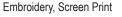
- ➤ Dri-Power[®] Moisture Wicking Fabric, keeps you dry & cool.
- > Elastic Waistband With Inside Quickcord, for an adjustable comfort fit.

\$27.00

- > Angled Side Entry Pockets, for phone & media storage.
- > Back Welt Pocket With Zipper Closure, for additional secured storage.
- > Flat Seamed Rises & Mesh Gusset, delivers ventilation & cooling.
- > Side inserts with 3 needle coverstitch for added ventilation.
- ➤ 9" inseam on all sizes.
- > Silver reflective heat transfer "R RUSSELL" logo lower right leg.

Decoration Type:

Decoration Placements: 18







MEN'S ESSENTIAL POCKETED SHORT

TS7X2M0 – (Men's) TS7X2B0 – (Youth) 100% Polyester Interlock \$16.00 \$15.00

Men's Sizes: S – XXL Oversize: 3XL Youth Sizes: S – XL

- > Dri-Power[®] Moisture Wicking Fabric, keeps you dry & cool.
- Side Entry Pockets, for phone & media storage.
- > Internal Drawcord, for an adjustable comfort fit.
- > 10" Inseam- Men's.
- ► 7" Inseam-Youth.
- ▶ "R RUSSELL" at lower right leg.
- Imported.

Decoration Type: Screen Print, Embroidery **Decoration Placements:**

18





WOMEN'S 3" INSEAM SHORT

WS3JHX0 100% Polyester Woven \$25.50

Women's: S - XXL

- > 1" finished elastic 4 needle waistband, for comfort.
- > Contrast side inserts.
- > Mesh brief liner.
- "R RUSSELL" heat transfer logo on lower right leg.
- ► Imported.

Decoration Type: Screen Print, Embroidery

Decoration Placements: 18



80/20 FLEECE CREW

82CNSM0 80% Cotton/20% Polyester

Sizes: XS-XXL Oversize: 3XL-4XL

- Dri-Power[®] Moisture Wicking Fabric, keeps you dry & cool.
- Ring Spun Yarn, delivers a soft comfortable feel.
- 3 End Fleece, helps provide additional warmth.
- Anti Pill, ensures an always smooth and comfortable feel.
- Zippered Front Muff Pocket, for phone & media storage.
- Tonal "R" logo tab at Left Sleeve.
- > Imported.

Decoration Type: Screen Print, Embroidery, Twill

Decoration Placements: 6, 7, 8, 9, BN



A7J

ZM7

H5N

\$30.00

A7I

Heather

Red Purple Ash Heather Heather

WKU



80/20 FLEECE OPEN BOTTOM PANT

82JNSM0 \$32.50 80% Cotton/20% Polyester

Sizes: XS-XXL

➤ Tapered Fit.

 Dri-Power[®] Moisture Wicking Fabric, keeps you dry & cool.

Oversize: 3XL

- Ring Spun Yarn, delivers a soft comfortable feel.
- ➤ 3 End Fleece, helps provide additional warmth.
- > Zippered Pockets, for phone & media storage.
- Anti Pill, ensures an always smooth and comfortable feel.
- Imported.

Decoration Type: Screen Print, Embroidery

Decoration Placements: 18



×NEW×

80/20 FLEECE 1/2 ZIP Pullover Hood

82HNSM0 80% Cotton/20% Polyester

Sizes: XS-XXL Oversize: 3XL-4XL

\$37.50

- Dri-Power[®] Moisture Wicking Fabric, keeps you dry & cool.
- Ring Spun Yarn, delivers a soft comfortable feel.
- 3 End Fleece, helps provide additional warmth.
- Anti Pill, ensures an always smooth and comfortable feel.
- Zippered Front Muff Pocket, for phone & media storage.
- Two-ply hood with grommets, for additional protection from the elements.
- ➤ Tonal "R" logo tab at Left Sleeve.
- ► Imported.

Decoration Type: Screen Print, Embroidery, Twill

Decoration Placements: 7, 8, 9, 36

×NEW×

80/20 FLEECE JOGGER

82PNSM0 80% Cotton/20% Polyester

\$30.00

Sizes: S-XXL Oversize: 3XL-4XL

- Dri-Power[®] Moisture Wicking Fabric, keeps you dry & cool.
- Ring Spun Yarn, delivers a soft comfortable feel.
- 3 End Fleece, helps provide additional warmth.
- Anti Pill, ensures an always smooth and comfortable feel.
- Hidden Media Pocket, for additional media storage.
- Imported.

Decoration Type: Screen Print, Embroidery

Decoration Placements:









A7I Charcoal Grey Heather

A7J Medium Grey Heather SOCCER BASICS

RUSSELL ATHLETIC PERFORMANCE SOCKS

ſ

n N	F	E.
FRONT	BACK	15550
VIEW	VIEW	
Polor DE	Forting	

Color Offering	
UUA	Black/White/Gray
ATJ	Burnt Orange/White/Black
СШВ	Cardinal/White/Black
DHB	Dark Green/White/Black
AKD	GT Gold/Black/White
АТК	Maroon/White/Stealth
ATF	Navy/White/Stealth
ATH	Purple/White/Stealth
RWK	Royal/White/Black
ТШВ	True Red/White/Black
ATI	Watermelon Pink/White/Stealth
HSK	White/Stealth/Black

SHOE SIZE			
SIZE	YOUTH	WOMEN'S	MEN'S
S	3Y-5Y	4-6	
M	5Y-7Y	6-10	6 - 9
L		10-13	9-12
XL			12-15

RUSSELL "P & R" CREW SOCK RTSO1C1

\$8.50 per pair

- Colors: 57% Polyester, 26% Cotton, 10% Nylon, 6% Rubber, 1% Spandex.
- White: 54% Polyester, 28% Cotton,
- 12% Olefin, 5% Rubber, 1% Spandex. - Sizes M-XL
- 12 Color offerings.
- > Moisture management.
- > Arch support.
- Reinforced toe.
- > Mesh on top of foot for ventilation.
- ➤ Half cushion sole.
- Made in China.







1

IPLE PLAY

\$42.00

\$48.00

ALL COLORS

IN STOCK

ALL COLORS

IN STOCK

STYLE: RABPCU RABP50 (Black)

SIZES: 18" x 12.5" x 8"

- > Large multipurpose main compartment
- > Dual front utility pockets with organizer
- > Separate, back compartment with padded laptop sleeve
- > Mesh side water bottle pockets

RAVB50 (Black) SIZES: 19" x 15" x 10.25"

> Mesh side water bottle pocket

➤ Ergonomic Padded back

> Large multipurpose main compartment

> Zippered side pockets for shoes & cleats

> Front mesh pocket holds volleyball, soccer ball or headphones

> Ergonomic Padded back

STYLE: RAVBCU



KEL Kelly Green

SHL

BOR

Burnt Orange

KEL

Kelly Green

GAT

Georgia Tech Gold

ROY

Roya

GLD Gold

GAT

Georgia Tech Gold

MAR

Maroon

TRR

True Re

CBU

Columbia Blue

MAR

DGR Dark Greer

NAV

Navy





Purple





CRD















\$50.00

ROY SHL Stealth TRR BLK Royal True Rec DELUXE JUMBO BACK PACK

STYLE: RAJUBP

WIDE MOUTH BACK PACK

n



\$50.00

SIZES: 18.5" x 13" x 9.25"

- ► Large U-Shaped Top Zippered Opening
- > Roomy main compartment
- > Front utility pocket with organizer
- > Dual side utility pockets Ergonomic Padded back
- **ALL COLORS IN STOCK**





SIZES: 21" x 13" x 8" 8 > Oversized multipurpose main compartment n

- > Dual front utility pockets with organizer
- > Separate, back compartment with padded laptop sleeve
- > Mesh side water bottle pockets
- Ergonomic Padded back



ALL COLORS IN STOCK



\$6.50



extra storage

.UXE SACK PACK

BLK Black

10% UPCHARGE FOR 3XL, 20% UPCHARGE FOR 4XL, 5XL (IF AVAILABLE) Visit us Online: https://portal.russellathletic.com or fax orders to: 1.877.729.4800

BLK Black



ERYDAY BAC

STYLE: RAEDBP

SIZES: 16.5" x 10" x 6"

- > One large main compartment
- > Front utility pocket
- ➤ Padded Tablet Pocket
- > Padded Back & Straps
- > Phone pocket with headphone outlet
- ➤ Modern Two Tone Coloring





pocket for extra storage ► Adjustable drawstrings

dobby nylon Grey / Black Navy / Black

► Large main

► Front Zipper

➤ Durable

compartment



DELUXE DUFFEL

STYLE: RATBCU RATB50 (Black)

SIZES: 27" x 14" x 13"

- > Top loaded zippered main compartment
- > Bottom wet pocket for dirty laundry
- > Large front zippered utility pocket
- > Two endcap zippered utility pockets
- > Insulated water bottle holder
- > Wrapped haul handle and padded no-slip shoulder strap

\$71.50

BAGS





STYLE: RATDCU

\$50.00

M DUFFEL

SIZES: 21" x 11" x 9"

- > Top loaded zippered main compartment
- > Bottom wet pocket for dirty laundry
- > Large front zippered utility pocket
- > Two endcap zippered utility pockets
- > Insulated water bottle holder
- > Wrapped haul handle and padded no-slip shoulder strap

ALL COLORS IN STOCK

\$25.00

EVERYDAY DUFFEL



Navy / Black

STYLE: RAEDDU

SIZES: 20" x 12"

- > Barrell shaped design with roomy main component
- > Top loaded zippered
- > Utility front and endcap zippered pocket
- ➤ Easy access velcro endcap
- > Detachable Shoulder Strap
- ➤ Modern Two Tone Coloring

TRIPLE PLAY TECH TOTE

R

STYLE: RATT51

SIZES: 15" x 12.5" x 5"

> Top Zippered, large main compartment

\$71.50

- > Separate, padded laptop compartment
- ➤ Front utility pocket with organizer
- ► Hidden Straps for Back Pack Conversion

BLK Black

JUMBO GEAR BAG

\$73.50

STYLE: RAJB50

Grey / Black

SIZES: 36" x 18" x 12"

- ► Extra-large main compartment
- > Utility side zippered pocket
- ➤ Mesh endcaps
- > Reinforced haul handle and removable padded no-slip shoulder strap

3-WHEELED GEAR BAG

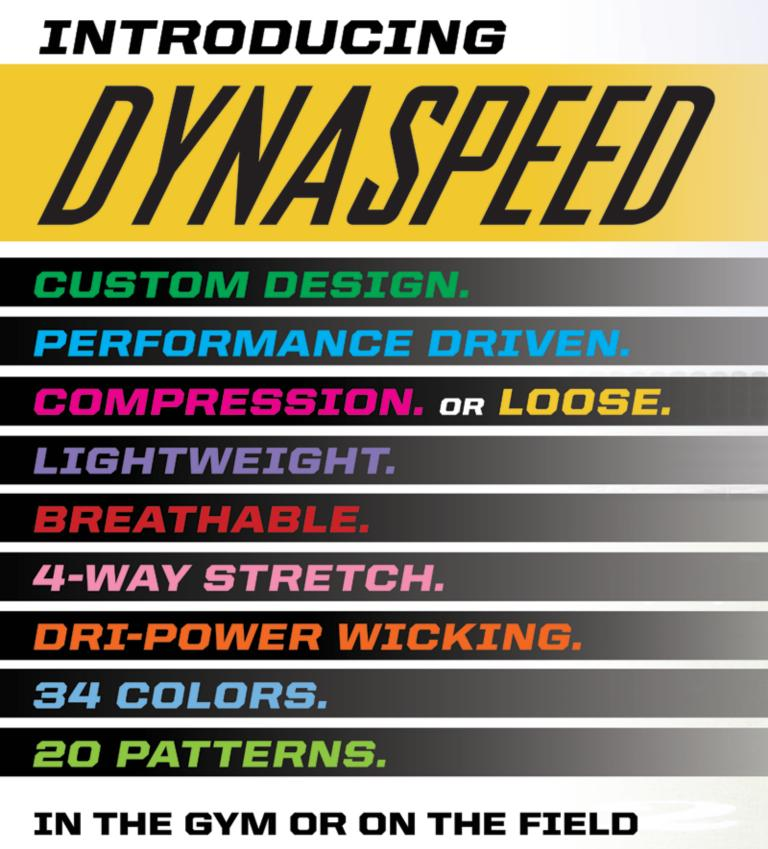
STYLE: RAJW50

\$126.00

SIZES: 36" x 16" x 16"

- ► Extra-large main compartment
- Utility side zippered pocket
- > Reinforced haul handle and heavy duty wheels
- > 3 in-line skate wheels for easy rolling





DYNASPEED PROVIDES THE PERFORMANCE AND CUSTOMIZATION YOU NEED!













10% UPCHARGE FOR 3XL, 20% UPCHARGE FOR 4XL, 5XL (IF AVAILABLE) Visit us Online: https://portal.russellathletic.com or fax orders to: 1.877.729.4800





Step 1- Choose Your Style



Sleeveless 2P6S2SU - \$38 (Loose) 2P7S2SU - \$38

Short Sleeve 2P4S2SU - \$43.50 (Loose) 2P8S2SU - \$43.50

Half Sleeve 2P0S2SU - \$47

Long Sleeve 2P5S2SU - \$49 (Loose) 3P9S2SU - \$49

Short 5P4S2SU - \$45

Pocketed Short 5P8S2SU - \$50 (Men's Only)

Step 2- Choose Your Concept









GRID-Top Step 1: Body (Black) Step 2: Neck (True Red) Step 3: Sleeves (True Red)



LEGACY-Top Step 1: Body/Sleeves (Royal) Step 2: Neck (Royal) Step 3: Sleeve Stripes (White)

Step 1: Body (Royal) Step 2: Leg Stripe (White)



PERS65-Top Step 1: Body (White) Step 2: Sleeves/Upper Side Insert/ Neck-Pattern (Rock) Pattern Color 1- (GT Gold) Pattern Color 2- (N/A) Pattern Color 3- (N/A) Step 3: Small Back Neck/Side Inserts (Navy)

PERS65-Short

Step 1: Body (White) Step 2: Side Panel-Pattern (Rock) Pattern Color 1- (Gt Gold) Pattern Color 2- (N/A) Pattern Color 3- (N/A)

GLIDE-Short Step 1: Body (Gold)

GRID-Short Step 1: Body (True Red) LEGACY-Short

Step 3- Choose Your Pattern (GLIDE, PERSOS, BASE, FORCE & PURSUIT concepts only)



COLOR 2 (Gold Tonel) COLOR 3 (Black)

COLOR 1 (Navy) C COLOR 2 (True Red) C COLOR 3 (Ilaseball Gray)



5P4/5P8/5P3(Youth)

BACK

20.



18

Step 4- Choose Your Decoration







Men's Sleeveless

FRONT

2P6/2P7



BACK

IN.

4



Men's Short Sleeve

2P4/2P8/2P4(Youth)

FRONT















Men's Short



COLOR 1 (Aqua) COLOR 2 (Steelth)



Men's Short


5P4/5P8



COLOR 1 (GT Gold)







.

DEED PERFORMANCE



Short Sleeve 2P4S2BU - \$39

Short 5P3S2BU - \$40.50

Wome

n's	Cap Sleeve
	7P8S2XU

Long Sleeve 3S2XU - \$43.50 7P9S2XU - \$47 Short 5P4S2XU - \$43.50

Racerback 7P1S2XU - \$45

Skort

5P7S2XU - \$45



BASE-Top

Step 1: Body-Pattern (Digital Camo) Pattern Color 1- (Black) Pattern Color 2- (Dark Green) Pattern Color 3- (Electric Green) Step 2: Sleeves/Neck-Pattern (Solid) Pattern Color 1- (Electric Green) Pattern Color 2- (N/A) Pattern Color 3- (N/A)

BASE-Short

Step 1: Body-Pattern (Solid) Pattern Color 1- (Electric Green) Pattern Color 2- (N/A) Pattern Color 3- (N/A)



FORCE-Top

Step 1: Body/Sleeves (Navy) Step 2: Underarm Insert-Pattern (Shockwave) Pattern Color 1- (Burnt Orange) Pattern Color 2- (White) Pattern Color 3- (N/A) Step 3: Piping (White) Step 4: Neck (Burnt Orange)

Shown With BASE-Short

*FORCE Short Not Available Step 1: Body-Pattern (Solid) Pattern Color 1- (Navy) Pattern Color 2- (N/A) Pattern Color 3- (N/A)

PURSUIT-Top

Step 1: Front Body (Columbia Blue) Step 2: Back Body-Pattern (Apex) Pattern Color 1- (Columbia Blue) Pattern Color 2- (True Red) Pattern Color 3- (N/A) Step 3: Side Insert (True Red) Step 4: Sleeves/Neck (True Red)

Shown With PERS65-Short

*PURSUIT Short Not Available Step 1: Body (Columbia Blue) Step 2: Side Panel-Pattern (Apex)

Pattern Color 1- (Columbia Blue) Pattern Color 2- (True Red) Pattern Color 3- (N/A)



LEGACY-Top Step 1: Body/Sleeves (Royal) Step 2: Neck (Royal) Step 3: Sleeve Stripes (White)

LEGACY-Short Step 1: Body (Royal) Step 2: Leg Stripe (White)

MATRIX OLD THAT TIGER AWARENESS APEX FLASE **OCKWAVE** GITAL CAMP LIGHTNING SOLID INSTRIP COLOR 1 (Laser Yel)

COLOR 1 (Sout BLue) COLOR 2 (Black)

COLOR 1 (Navy) COLOR 2 (White) COLOR 2 (Black)

COLOR 1 COLOR 2 (Gold)



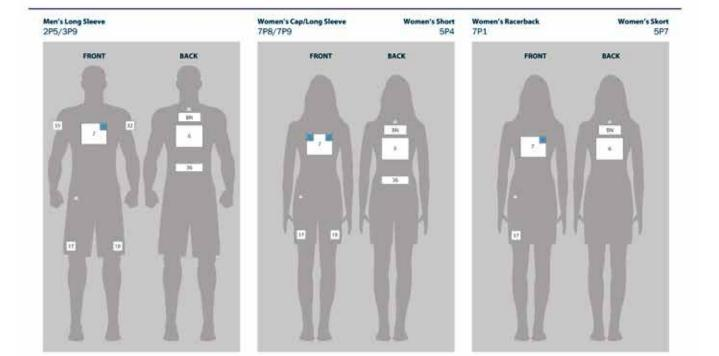
COLOR 1 (Burnt Orany COLOR 2 (Black)

e) COLOR 1 (Purple) COLOR 1 (Black) C COLOR 2 (Purple Tonal) COLOR 2 (Electric Green)

COLOR 1 (Cardinal)

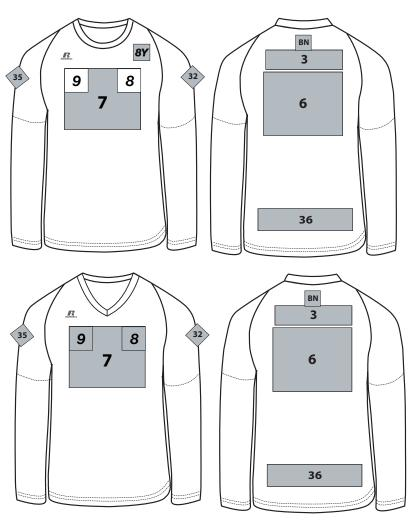


COLOR 1 (Baseball Grey) COLOR 2 (Novs)



SOCCER TEAMWEAR PLACEMENTS - TOPS

ALL PLACEMENTS AVAILABLE ON ALL GARMENTS



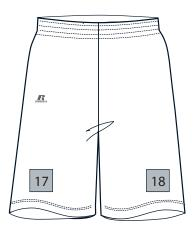
	JERSEY PLACEMENTS
3	UPPER BACK
6	FULL BACK
7	FULL FRONT
8	LEFT CHEST (Centered left/right between neck trim and armhole seam)
8Y	LEFT SHOULDER
9	RIGHT CHEST (Centered left/right between neck trim and armhole seam)
32	LEFT SLEEVE
35	RIGHT SLEEVE
36	LOWER BACK (2" above hem or waistband seam)
BN	CENTER TOP BACK NECK
	PANT PLACEMENTS
17	RIGHT FRONT LEG
18	LEFT FRONT LEG

NOTES:

* Must choose placement BN OR 3, cannot be combined

* Placements 7, 8, & 9 cannot be used together

* Available decoration placements noted on style detail page

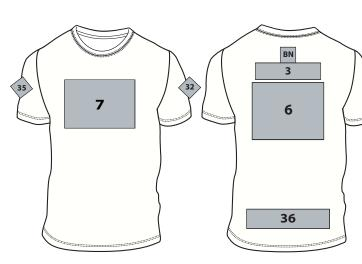


DECORATION

TEAMWEAR PLACEMENTS - TOPS

TRAINING, FLEECE & SIDELINE

HOW TO ORDER: STEP1: PICK STYLE/COLOR/SIZE STEP2: PICK PLACEMENT STEP3: PICK DECORATION TYPE STEP4: PICK YOUR LAYOUT

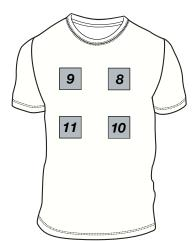


TOP PLACEMENTS
UPPER BACK OR YOKE
FULL BACK
FULL FRONT
LEFT CHEST (Centered left/right between neck & shoulder seams)
RIGHT CHEST (Centered left/right between neck & shoulder seams)
LEFT FRONT MIDDLE
RIGHT FRONT MIDDLE
LEFT SLEEVE
RIGHT SLEEVE
LOWER BACK (2"above hem or waistband seam)
CENTER TOP BACK NECK
BOTTOM PLACEMENTS
RIGHT FRONT LEG
LEFT FRONT LEG

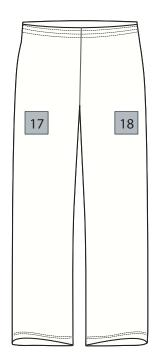
NOTES:

* Must choose placement BN OR 3, cannot be combined

 * Placements 7, 8, & 9 cannot be used all together
 * Available decoration placements noted on each style







STANDARD LAYOUT DESIGN



When ordering, please specify appropriate Layout number as well as size and placement of decoration.

46

NUMBER & LETTERING FONTS









AaBb CcDd Ee HGg Hh Ii Jj Kk Ll Mm

Na Oo Pp 2 g Rr Ss Te Uu Vo Ww Xx Uu Br

FONT DECORATION OPTIONS

	RUSSTWILL	SCREEN PRINT	SUBLIMATION	TWILL	EMBRODIERY	PLAYER NAMES
FULL BLOCK	Х	Х	Х	Х	Х	х
STINGER	x	x	х	х	Х	х
MONOLITH	х	х	х	х	Х	х
STEEL	x	X	х	х	Х	
JET	x	х	х	х	Х	
ROCK		x	х	х	Х	х
TIMES BOLD		х	х	х	Х	Х
PRO BLOCK		Х	Х	Х		
VIPER		Х	Х			
ATHLETIC SHADOW		Х	Х	Х		
PLAIN BLOCK		Х	Х	Х	Х	Х
SCRIPT		Х	Х	Х	Х	

RUSSTWILL

	FULL BLOCK	STINGER	MONOLITH	STEEL	JET
BASE (1C)	TEAM 23	TEAM 23	TEAM23	TEAM 2 3	TEAM 23
TRADITIONAL (2C)	TEAM 45	TEAM 45	TE A M 45	TEAM 45	TEAM ⁴⁵
CLASSIC (3C)	TEAM 67	N/A	N/A	N / A	N / A

EMBROIDERY

STANDARD TEAM NAME: \$8.00

CUSTOM MASCOTS, LOGOS or LETTERING

SIZE	6 - 11	12 - 47	48 - 83	84 - 119	120 & UP	DIGITIZING
1″ x 1″	\$13.80	\$8.20	\$6.30	\$5.60	\$4.00	\$80.00
2″ x 2″	\$17.30	\$9.40	\$8.10	\$6.60	\$5.60	\$130.00
3″ x 3″	\$20.80	\$11.90	\$11.10	\$9.40	\$8.10	\$170.00
4" x 4"	\$25.20	\$14.50	\$13.30	\$12.70	\$11.10	\$220.00

SCREEN PRINT

STANDARD TEAM NAME & LOGOS

COLOR	1	2-5	6 - 11	12 - 47	48 - 119	120 - 287	288 - 599	600 & UP
1C	\$17.00	\$12.00	6.50	\$4.70	\$3.70	\$2.30	\$1.90	\$1.70
2C	\$23.30	\$17.00	\$10.10	\$7.20	\$4.70	\$3.10	\$2.60	\$2.40
3C	\$32.00	\$23.50	\$12.10	\$8.70	\$6.20	\$4.00	\$3.60	\$3.10
4C, 5C, 6C	\$34.00	\$25.50	\$14.20	\$11.20	\$7.20	\$6.10	\$5.70	\$5.90

SLEEVE STRIPES

COLOR	1	2-5	6-11	12 - 47	48 - 119	120 & UP
1C	\$22.50	\$15.90	\$9.50	\$7.20	\$6.20	\$6.50
2C	\$29.50	\$20.00	\$13.70	\$9.20	\$8.20	\$8.50
3C	\$37.00	\$25.50	\$19.50	\$10.60	\$9.20	\$9.50

NUMBERS

COLOR	1	2-5	6-11	12 - 47	48 - 119	120 & UP
1C	\$17.50	\$11.00	\$7.00	\$5.00	\$3.40	\$3.50
2C	\$19.50	\$15.50	\$11.00	\$7.80	\$6.20	\$6.40

PLAYER NAMES

APPLICATION	1C	2C
JERSEY DIRECT OR NAMEPLATE	\$9.50	\$19.50

RUSSTWILL

ALL NUMBER STYLES (LETTERING NOT AVAILABLE)

NUMBERS	4"	6"	8″	10"	12"
PER DIGIT	\$5.40	\$5.80	\$7.60	\$8.20	\$9.00

PRO TWILL

LETTERING

COLOR	1" - 5"	6″ & 8″
1C	\$4.20	\$8.40
2C	\$7.10	\$12.60
3C	\$10.70	\$18.90

PLAYER NAMES

48

APPLICATION	1C	2C
JERSEY DIRECT	\$17.35	\$26.25
NAMEPLATE	\$22.05	\$29.95

NUMBERS COLOR 2" - 4" 5"-6" 8" - 10" 12" \$4.60 \$6.70 \$7.50 1C \$4.30 2C \$6.90 \$7.50 \$9.20 \$10.00 3C \$10.30 \$11.50 \$17.80 \$19.60


• Prices are per letter.

Prices are per digit, not per number.
EXAMPLE: 4" number 13 = \$10.80

- New artwork requires pattern charge of \$45 per color.
- \$20 pattern charge for existing artwork.
- Application Charge + Pattern Charge = Twill Price.
- Player Nameplate Extra.
- Player names limited to 12 letters per nameplate.

- No digitizing charge for standard team names (Placements 9c and 9x)
- Prices are based on size of designs, not number of colors.
- Prices per garment, per location.
- All new designs require a digitizing charge based on stich count
- Existing art charge \$20 (No digitizing charge)
 - Prices are based on quantity of items to be decorated.
 - New artwork requires pattern charge of \$45 per
- \$20 Pattern Charge per screen will be applied for on hand art.
- No pattern charge for standard mascot & sport designs which reference a valid screen number.
- Application Charge + Pattern Charge = Screen Print Price
- Player Nameplate Extra

SUBLIMATED STOCK PATTERNS



FABRICS OFFERED

Fabri	c Color Gu	uide	e: 0	ffer	red							j	~ √⊺	rack	/Cross	Со	untry	ý	C	Foo	tball		Ø V	olley	ball 🚯 Soccer	💭 Baseball / Softball 🛛 🟀 B	asketball
	Fabric #	Aqua	Baseball Grey	Black	Burnt Orange	Cardinal	Columbia Blue	Dark Green	Giants Cream	Gold	Grid Iron Silver	GT Gold	Kelly	Light Old Gold	Maroon	Navy	Purple	Royal	Seal Brown	Stealth	Steel	Texas Orange	True Red	White	Total # of colors	Sport	
	6B	NI//	N/A				N/A		N/A		-	N/A		N/A						N/AI	-		·		12		
	47	N/A			N/A		N/A						N/A						N/A		N/A				12	0	
	56																							1/4	6		
	62	N/P	N/A			IN/A	IN/A	IN/P	N/A		IN/A	N/A		IN/A	N/AN	/A	N/A		IN/A	N/AI		IN/A		N/A	20		
	69	N1//	N/A						N/A					N1/A							N/A				16		
	72	-	N/A						N/A					N/A					N/A		N/A			_	16	Sight Performance	
	72	N/A							N/A				N/A						N/A			N/A		_	10	Performance	
	-		N/A						N/A					N/A							N/A				19		
	93	-	N/A						N/A					N/A							N/A			_	17		
	AH		N/A						N/A					N/A							N/A			-	17		
	AZ		N/A						N/A					N/A							N/A			_	17		
	DP2	-	N/A		N/A		N/A						N/A						N/A			N/A		_			
	HP		N/A						N/A				N/A							N/AI				_	12	/	
	LG	N/A							N1 / A		N/A N/A			N/A					N/A		N/A	N/A N/A		_	17		
	QL RQ		N/A N/A						N/A N/A		N/A			N/A N/A							N/A			_	17 17	Coaches/Sideline	
	RT		N/A						N/A		N/A			N/A							N/A			_	17	Coaches/Sideline	
	S2	N/A	N/A		N/A		N/A		N/A				N/A						N/A	N/AI					11	Solution Statement	
	SM	-	N/A		,		,		N/A			,		N/A					,		N/A	,			18	•	
	V2	+	N/A		N/A		N/A		N/A	N/A	N/A	N/A	N/A						N/A	N/A	N/A	N/A			9	6	
	VH	+	N/A						N/A		N/A			N/A					N/A		N/A	N/A			15	\$	
	VT	N/A							N/A				N/A	N/A					N/A		N/A	N/A			16	୍ରା କ୍ଷି	
-	XC		N/A						N/A												N/A				20	۲	
	XP		N/A						N/A											1	N/A				20	۲	
	Z7								N/A					N/A					N/A		N/A				19	• 🗢	

53 CLOTH COLORS: Grey w/Black (GBZ), Grey w/Navy (GNZ), Grey w/Purple (GPZ), Grey w/Royal (GEZ), Grey w/Dark Green (GDZ), White w/Black (WBZ) White w/Dark Green (WDZ), White w/Maroon (WOZ), White w/Navy (WNZ), White w/Purple (WPZ), White w/Royal (WRZ), White w/True Red (WZZ)

Sublimated Fabric #	Aqua	Baseball Grey	Black	Blazer Gold	Burnt Orange	Cardinal	Columbia Blue	Dark Green	Diamond Pink	Giants Cream	Gold	Grid Iron Silver	GT Gold	Kelly	Light Old Gold	Light Orange	Maroon	Navy	Purple	Royal	Seal Brown	Soul Blue	Stealth	Texas Orange	True Red	White	Army Camo Green	Army Camo Grey	Army Camo Tan	Watermelon Pink	Electric Green	Lavender Haze	Laser Yellow	Techno Green
625																																		
695																																		
725																																		
735																																		
935																																		
AHS																																		
AZS																																		
BN																																		
DPS																																		
JA																																		
S2S																																		
V2S																																		
VHS																																		
VTS																																		
XCS																																		
XPS																																		

FABRICS OFFERED

Fabric Descripti	ion
Fabric #	Description
6B	Porthole Mesh. 100% Bright Polyester-Colors & White 5.6 oz/sq yd.
47	Heavyweight Stretch Double Knit. 100% Nylon-Whites & Colors 8.8 oz/sq yd.
53	Engineered Pinstripe Warp Knit. 100% Polyester. 8.0 oz/sq yd.
56	Porthole Mesh. 100% Nylon. 3.1 oz/sq yd.
62	Stretch Warp Knit. 92% Nylon/8% Spandex-Colors, 92% Polyester/8% Spandex-White. 8.5 oz/sq yd.
69	Stretch Warp Knit. 87% Nylon/13% Spandex- Colors, 84% Polyester/16% Spandex-Whites. 6.5 oz/sq yd.
72	Dri-Power Stretch Jersey. 90% Nylon/10% Spandex-Colors, 7.2 oz/sq yd. 91% Polyester/9% Spandex-Whites, 7.2 oz/sq yd.
73	Bright Dazzle Warp Knit. 100% Nylon-Colors, 100% Polyester-Whites, 7.0 oz/sq yd.
93	Bright Medium Weight Tricot Mesh. 100% Nylon-Colors, 100% Polyester, 5.5 oz/sq yd.
AH	Bright Medium Weight Tricot Mesh. 100% Nylon-Colors, 100% Polyester, 3.9 oz/sq yd.
AZ	Bright Dazzle Warp Knit. 100% Nylon-Colors, 100% Polyester-Whites, 4.4 oz/sq yd.
BN	Flat Back Mesh Interlock. 100% Polyester, 7.1 oz/sq yd.
DP	Dri-Power *Bird Eye Mesh.100% Polyester-Colors & White, 4 oz/sq yd.
DP2	Dri-Power *Bird Eye Mesh. Heavy Weight.100% Polyester-Colors & White 5.9 oz/sq yd.
HP	Waffle Knit with Moisture Management. 100% Polyester-Colors & White, 4 oz/sq yd.
JA	Mesh Fleece with Moisture Management. 100% Polyester-Whites & Colors, 7.4 oz/sq yd.
LG	Stretch Double Knit. 100% Polyester, 7.5 oz/sq yd.
QL	Microdenier Double Knit. 100% Polyester-Colors & White, 8.1 oz/sq yd.
RQ	Jacquard Circular Knit. 100% Polyester-Colors & White, 5.0 oz/sq yd.
RT	Jacquard. 100% Polyester-Colors & White, 8.5 oz/sq yd.
52	Circular Knit. 94% Nylon/6% Spandex-Colors 5.4 oz/sq yd, 93% Polyester/7% Spandex-White 5.6 oz/sq yd.
SM	Stretch Mesh. 88% Nylon/12% Spandex-Colors 8.2 oz/sq yd, 90% Polyester/10% Spandex-White 8.3 oz/sq yd.
V2	91% Polyester/9% Spandex-Colors, 92% Polyester/8% Spandex-White, 5.5 oz/sq yd.
VH	Spandex Mesh. 72% Nylon/28% Spandex-Colors, 72% Polyester/28% Spandex-White, 5.6 oz/sq yd.
VT	Dri-Power Stretch Mesh. 92% Nylon/8% Spandex-Colors, 92% Polyester/8% Spandex-White, 6.9 oz/sq yd.
ХС	Xtreme Compression Warp Knit. 86% Nylon/14% Spandex-Colors, 86% Polyester/14% Spandex-White, 8.5 oz/sq yd.
ХР	Xtreme Power Warp Knit. 82% Nylon/18% Spandex-Colors, 81% Polyester/19% Spandex, 8.2 oz/sq yd.
Z7	Bright Nylon Warp Knit Mesh. 88% Nylon/12% Spandex-Colors, 88% Polyester/12% Spandex-White, 8.4 oz/sq yd.

GENERAL CARE INSTRUCTIONS

Follow the recommended care instructions as labeled in each uniform.

	GENERAL CARE INSTRUCTIONS
New Uniforms	 Russell recommends the following procedures be used on newly received uniforms to prepare them for use. Wash a medium sized load of uniforms in Cold water (80 ± 5°F) with 1-2 ounces of mild detergent (pH under 10) on an extra large laundry setting for 3 minutes and then drain. Do not overload the machine. Re-wash using the same settings without detergent for 3 minutes and drain. Re-wash again in Cold water (80 ± 5°F) with 1-2 ounces of mild detergent (pH under 10) on an extra large laundry setting for 3 minutes and drain. Wash a final time using the same settings without detergent for 5 minutes and drain. Use the Spin cycle on the washer to extract as much water as possible and tumble dry the garments using very low heat.
Laundering Prep	For best results and maximum wear, launder uniforms immediately after each use. Uniforms need to be inspected for normal wear and tear so repairs can be made prior to washing to prevent further damage. Close any hook and loop tape openings to prevent hook and loop from snagging material during wash. Remove belts and pads, if possible, from uniform before laundering. Do not allow uniforms to lay on itself or in a pile when wet because perspiration can cause fading or color bleeding.
Pre-Treating	Pretreat stains with pre-wash, stain remover or protein release agent while uniform is still damp for no more them 30 minutes. Do not soak uniforms containing nylon or nylon spandex blend.
Washing	 Wash uniforms in Cold water (80 ± 5°F) as soon as possible after each use, before stains are allowed to set. A mild detergent (pH under 10) should be used. Do not overload the machine. Use recommended amount of detergent as per detergent manufacturer. Rinse uniforms in Cold water (80 ± 5°F). Remove uniforms from machine immediately after washing to avoid color migration. Do not use chlorine bleach. Do not use fabric softener. Wash white uniforms separately from colored uniforms.
Drying	Remove promptly from washer. Turn uniform reverse side out before machine drying. Tumble dry on low setting (< 140°F). Note excessive heat can cause garment shrinkage, discoloration, degradation, and cracking of lettering. Do not use fabric softener or dryer sheet.
Storage	Uniforms should be completely dry before storing. Store in a cool, dry place away from direct sunlight and fluorescent lighting to prevent mildew or yellowing.
Dry Cleaning	Do not dry clean uniforms.
Ironing	Do not iron uniforms

SUBLIMATED UNIFORM LAUNDERING GUIDE

1. Please remember that SUBLIMATED garments may be subject to dye migration due to the following reasons:

a. From sitting wet for a prolonged period of time

- i. Prevent from sitting wet in a pile, on a bench, or in a bag after use. Hang until being laundered.
- ii. Prevent from sitting wet in a washer of water or in the bottom of a washer.

b. From exposure to heat over 220 degrees.

- i. The dye may be re-activated to a gas state and move onto any other part of the garment that it may touch when too hot.
- ii. Avoid heat whenever possible. If heat is being used for drying, please use lowest heat and remove promptly from the warm dryer.

2. Since the majority of Russell Athletic uniforms are treated with a moisture management chemical, there is no need to expose the garments to heat as a part of the laundering process.

a. Heat breaks down the garment fabric, the colors, the decoration, and the spandex fibers in the fabric.

3. The suggestion is to WASH following the enclosed instructions; SPIN OUT any excess water; REMOVE from the washer; HANG on a plastic hanger to dry.

www.unx.com as they are cleaning professionals and located in Greenville, NC. FOR FURTHER WASHING INFORMATION, GO TO WWW.UNXINC.COM

SALES POLICY Merchandise in the catalog is available through sporting goods dealers. For the name of the nearest dealer, contact your Russell Athletic representative or write to:

RUSSELL ATHLETIC: Division of Russell Brands, LLC. One Fruit of the Loom Drive P.O. Box 90015 Bowling Green, KY 42102-9015

SHIPPING POLICY Upon request Russell Athletic will drop ship merchandise to schools and institutional accounts within the dealer's service territory. Russell Athletic will not drop ship to another dealer or outside a dealer's service areas.

CHANGES/CANCELLATIONS Due to the quick response time required for In-Stock Express Orders, Changes and/or cancellations are not allowed once the order has been placed and the acknowledgement number assigned (except on back orders which may be cancelled).

MINIMUM ORDER CHARGES:

CUSTOM UNIFORMS 100% upcharge for orders of 1 unit 75% upcharge for orders of 2-3 units 50% upcharge for orders of 4-5 units

SUBLIMATION 40% upcharge for orders less than 6

DECORATED STOCK UNIFORM STYLES 40% upcharge for orders less than 6

Orders for less than 6 for Decorated Basics/Workout not accepted.

DECORATION Team names, logos and colors are for demonstration purposes only and are not intended to suggest any affiliation with Russell Brands, LLC.

DELIVERY Each order is acknowledged with an anticipated ship date based on availability of product. This ship date is anticipated but not guaranteed. Shipment of unlettered merchandise from the warehouse is generally within 24 hours. Allow 15 working days for lettering requiring new artwork.

BACKORDER POLICY Every effort will be made to fill your order completely. If back orders occur they will remain open for 30 days unless there is an extension from you, the customer.

LEGALITY OF UNIFORMS Due to varying rules in different conferences, Russell Athletic can not accept responsibility for the legality of uniforms.

TERMS Dealers with established credit will receive terms of Net30, FOB factory, unless otherwise agreed.

RETURNS Russell will not accept return shipments for credit unless the Return Goods authorization label or return goods number is on the shipment. Request return goods authorization within thirty (30) days from receipt of the shipment. We apply a fifteen percent (15%) restocking charge to all accommodation returns. Your Russell Athletic representative can settle claims for damaged or defective merchandise when he visits your store or contact the customer service return department at:

800.551.7625 returns@fruit.com

- Returned merchandise must be clean and unused.
- Do not return items for reconditioning due to normal wear.
- Remove special price tickets or customer identification.

CLAIMS FOR SHORTAGES, PACKING ERRORS AND DAMAGED MERCHANDISE

We inspect all shipments carefully and are not responsible for loss or damage during shipment. Notify the delivering carrier of concealed in-case shortages within 30 days from receipt of shipment. File all claims with the carrier within nine months. If you need help, call Russell Athletic Regional Warehouse immediately. Claims filed after cut-off dates will not be allowed.

ONLINE ORDERING The Customer Information website for online ordering is https://portal.russellathletic.com, call for your user ID and Password.

NOTES

NOTES

FALL 2017 SOCCER

Men's / Youth

2S3 Advantage 5 2S1 Advantage 5 6S1 Advantage 5 2S3 In Swinger 5 2S1 In Swinger 5 2S1 In Swinger 5 2S1 In Swinger 5 2S1 Pitch 6 2S1 Pitch 6 6S1 Endline 6 2S1 Base 7 6S1 Base 7 6S1 Freedom 7 6S1 Striker 8 6S1 Striker 8 6S1 Corner Kick 8	2S1 Advantage 5 6S1 Advantage 5 6S1 Advantage 5 2S3 In Swinger 5 2S1 In Swinger 5 2S1 In Swinger 5 2S1 In Swinger 5 2S1 Pitch 6 2S3 Pitch 6 6S1 Pitch 6 6S1 Endline 6 6S1 Endline 6 6S1 Base 7 6S1 Base 7 6S1 Freedom 7 2S1 Striker 8 6S1 Striker 8 6S1 Corner Kick 8
2S1 Touch Line9	
6S1 Touch Line9	
	2S1 Sweeper9

Men's / Youth Goalie

2S4/2S2 Advantage 1 2S4/2S2 Pitch 1 2S4/2S2 In Swinger 1 2S2 Base 1 2S2 Vertex 1 2S2 Drop Kick 1 2S2 Drop Kick 1 2S2 End Line 1	0011122
2S2 End Line 1 Men's / Youth Style Detail 1	2

Women's / Girl's

Women's / Girl's Goalie

8S2 Advantage	
8S2 In Swinger 20	
9S1 In Swinger 20	
8S2 Pitch20 9S1 Pitch20	
8S2 Vertex	
8S2 Drop Kick21	
8S2 Keeper21	
8S2 Vertical	
8S2 End Line	
Women's / Girl's Style Detail 23	

Soccer Basics

SUCCEI DASICS	
7WJQVM0	
7WJQVX0	
7WPQVM0	
7WPQVX0 12756MH	
6S6QLM0	
8S6QLX0	
6S6QLB0	
6S6QLMK	
8S6QLXK	25
6S6QLBK	
ST6NLM0	
ST7NLX0	
28MHQM0	
28WHQX0 64STTM0	
64STTB0	
64STTX0	
64LTTM0	
64LTTX0	
TS7XM0	
TS7X2M0	
5CPERM0	
WS3JHX0	
82CNSM0	
82HNSM0 82.INSM0	
82PNSM0	29

Socks

30
30
30
30
30

Bags

RABPCU	31
RABP50	31
RAVBCU	31
RAVB50	31
RAWMBP	31
RAJUBP	31
RAEDBP	31
RABS51	31

× TEAM ON

RABS50	
RATBCU	
BATB50	
RATDCU	32
RAEDDU	32
RATT51	32
RAJB50	32
RAJW50	32

DYNASPEED Performance

DynaSpeed 33 2P7/2P8/2P0/3P9 Grid 34 2P7/2P8/2P0/3P9 PERS65 34 2P6/3P9/2P4 Grid 35 2P4/2P8/2P0/3P9 Base 36 2P7/2P8/2P0/3P9 Base 36 2P7/2P8/2P0/3P9 Glide 36 2P7/2P8/2P0/3P9 Glide 37 2P6/2P8/2P4 Glide 37 2P6/2P8/2P0/3P9 Force 38 2P7/2P8/2P0/3P9 Legacy 39 2P7/2P8/2P0/3P9 Legacy 39 2P7/2P8/2P0/3P9 Proce 39 2P4/2P8/2P4 Legacy 39 2P4/2P8/2P4/P4 PERS65/7P9 Base/ 79 7P8 Force 40 2P5/2P7/2P4 Pursuit 41 7P8 Legacy/7P1 Pursuit/ 79 7P1 Pursuit/7P1 Glide/ 7P1 Relentless
7P1 Pursuit/7P1 Glide/ 7P1 Relentless41 Style & Concepts42-43

Decoration

Soccer Placements	44
Teamwear Placements	45
Standard Layout Design	46
Number/Font Options/	
RussTwill	47
Pricing	48
Sublimated Stock Patterns.	49
Soccer Color and Fabric	
Guide	
Fabrics Offered	
General Care	
Terms & Conditions	53



×

X



TEAM ON[™]

Visit TEAM.RUSSELLATHLETIC.COM to design your own uniform and view entire russell line of apparel and equipment.

> To contact Russell Athletic Customer Service, PHONE: 1-888-606-5520 FAX: 1-877-729-4800

Dealers order in-stock express or custom teamwear styles online: https://portal.russellatheltic.com

10100-0210-0010





15



Check out the new Russell Athletic Uniform Builder for iPad.